Version 1.6.1 - Updated 2021/01/03

For questions related to the specification, please contact the Client Design Team by email: uchredev@dramsoc.org.

For any queries regarding interpretation of these CADs, please contact the drafter by email: al@dramsoc.org, or if immediate response is required 07724142363.

There may be minor discrepencies between the concept renders and the CAD drawings. The CAD should generally be considered the source of truth. If unsure please ask. Whilst these CAD are intended to closely follow the nuances of the building fabric, care should be taken when deriving dimensions below 0.5m from these CADs as simplifications to reality may have been made during construction.

UCH R	edev 202x Sheet Schedule
Sheet Number	Sheet Title
20	Schedule of Drawings
S1	Guiding Principles
25	Concept Renderings of Hall
23	Concept Renderings of Foyer
\$4	Colour Scheme
A1	UCH Overview and Naming Convention
A2	Demolitions L2
A3	Steelwork
A4	New Walls, Ceilings and Floors L2
A5	New Walls and Floors L2M
A5	Detailed New Fixtures and Fittings L2
A6	Detailed New Fixtures and Fitting L2M
A7	Detailed Spline Concept
M1	New Cable Containment L2
E1	New Lighting (non emergency) L2
E2	New Lighting (picture) L2
E3	New Emergency LX and Fire L2
E4	New Lighting (non emergency) L2M
E5	New Sockets L2
E6	New Data L2

TODO:

- Add demolition drawings
- Add section drawing for foyer ceiling construction
- Add section drawing for shed/airlock construction
- Add section drawing for foyer basket runs notably the 'waffle'
- Add section drawings for spline construction
- Various open questions listed within each drawing.



UCH REDEV 202X IMPERIAL COLLEGE UNION

OWNER

ICU CHUG

MARK	DATE	DESCRIPTION

PROJECT NO: UCH20AL

CAD DWG FILE: SO SCHEDULE OF DRAWINGS.DWG

DRAWN BY: AL

CHK'D BY: —

SHEET TITLE

COPYRIGHT:

SCHEDULE OF DRAWINGS

Guidance

Overarching theme:

Improving the audience experience of the venue — both whilst waiting for and watching shows of a theatrical, dance or cinematic nature.

Objectives:

- Replacement of seating with a retractable rake.
- Creation of a foyer area suitable for at least 20 people to wait before a show.
- Integration and extension of the mezzanine in to the main hall area for audience.
- Reduction in complexity required to change the room between technical use and suitable for a paying audience.

Potential Caveats:

- The existing substantial versatility of the hall must be retained any changes to the usable area or technical capabilities must be carefully balanced with resultant benefits.
- Audience capacity must remain around 200 people any reduction in seated capacity must be carefully balanced with improvements to the experience.
- Retaining a highly usable and well integrated space necessitates that all areas must be upgraded in unison. Counterintuitively, partial works are likely to result in substantial regressions to usability.

Notable Implications:

- Maximizing the area available for the foyer without consuming more space from the hall requires a re-arrangement of the existing usage (equipment storage, ICT, waste containers) to better assign the floor space by frequency of use.
- Retaining access to equipment whilst a show is ongoing in the hall necessitates decent acoustic isolation between the 'shed' and the hall.
- As the 'shed' consumes a notable quantity of the floor space, to minimize the reduction in audience capacity seating must be located on the 'grand circle', which in turn necessitates substantial adjustment of existing projection equipment.



UCH REDEV 202X IMPERIAL COLLEGE UNION

OWNER

ICU CHUG

MARK	DATE	DESCRIPTION

PROJECT NO: UCH20AL


CAD DWG FILE: S1 GUIDING PRINCIPLES.DWG

DRAWN BY: AL
CHK'D BY: JS, SL
COPYRIGHT:

SHEET TITLE

GUIDING PRINCIPLES

S1







View from on stage

View from front of roke

UCH REDEV 202X IMPERIAL COLLEGE UNION

OWNER

ICU CHUG

MARK DATE DESCRIPTION

PROJECT NO: UCH20AL

CAD DWG FILE: S2 CONCEPT RENDERINGS OF HALLDWG

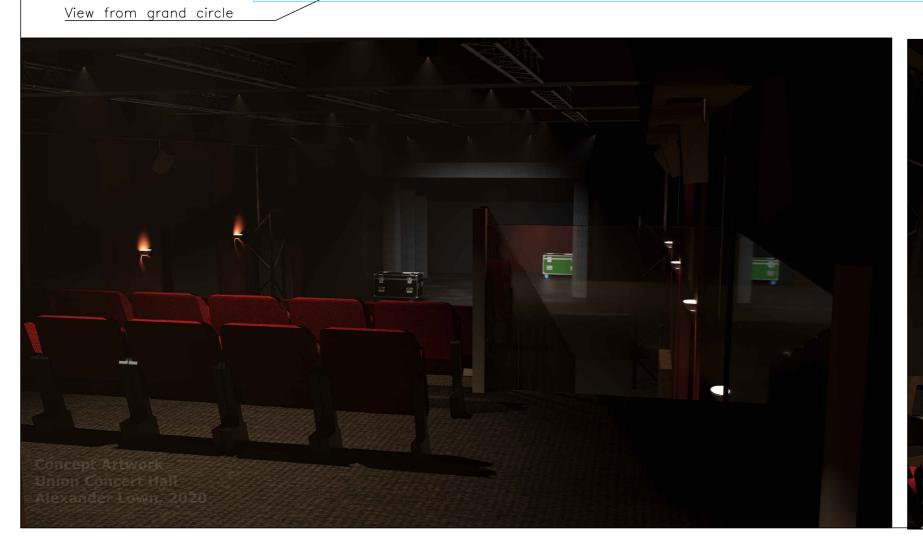
DRAWN BY: AL

CHK'D BY: JS, BS, RS, SL

COPYRIGHT:


SHEET TITLE


CONCEPT RENDERINGS OF HALL



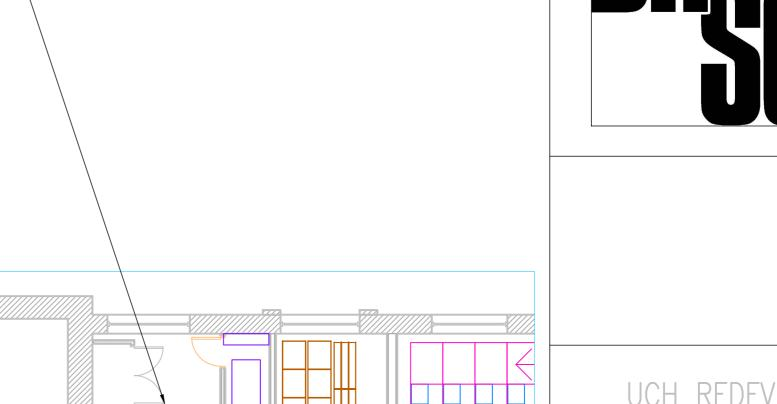


View from behind counter





View from by south window



UCH REDEV 202X IMPERIAL COLLEGE UNION

OWNER

ICU CHUG

MARK	DATE	DESCRIPTION

PROJECT NO: UCH20AL

CAD DWG FILE: S3 CONCEPT RENDERINGS OF FOYER.DWG DRAWN BY: AL CHK'D BY: JS, BS, RS, SL COPYRIGHT:

SHEET TITLE


CONCEPT RENDERINGS OF FOYER

OF SHEET

S3


Colour Scheme





RAL 3005

- Hall Walls
- Spline front 'underside'



RAL 3031

- Foyer Walls



RAL 7021

- Radiator piping and grilles
- Skirting
- Riser/cupboard doors and mantles

Sample colours above not an exact likeness of the true colour. Refer to sample materials if unsure.

- Hall and foyer 'waffles'



RAL 9011

- Hall Floor




Camira Main Line Plus Matador

- Rake seating
- Grand circle seating
- Foldable seating
- Usher seat



Rawson Eurocord Charcoal

- Rake flooring
- Grand circle flooring



UCH REDEV 202X IMPERIAL COLLEGE UNION

OWNER

ICU CHUG

MARK	DATE	DESCRIPTION			
PROJEC	CT NO:	PROJECT NO: UCH20AL			

CAD DWG FILE: S4 COLOUR SCHEME.DWG DRAWN BY: AL

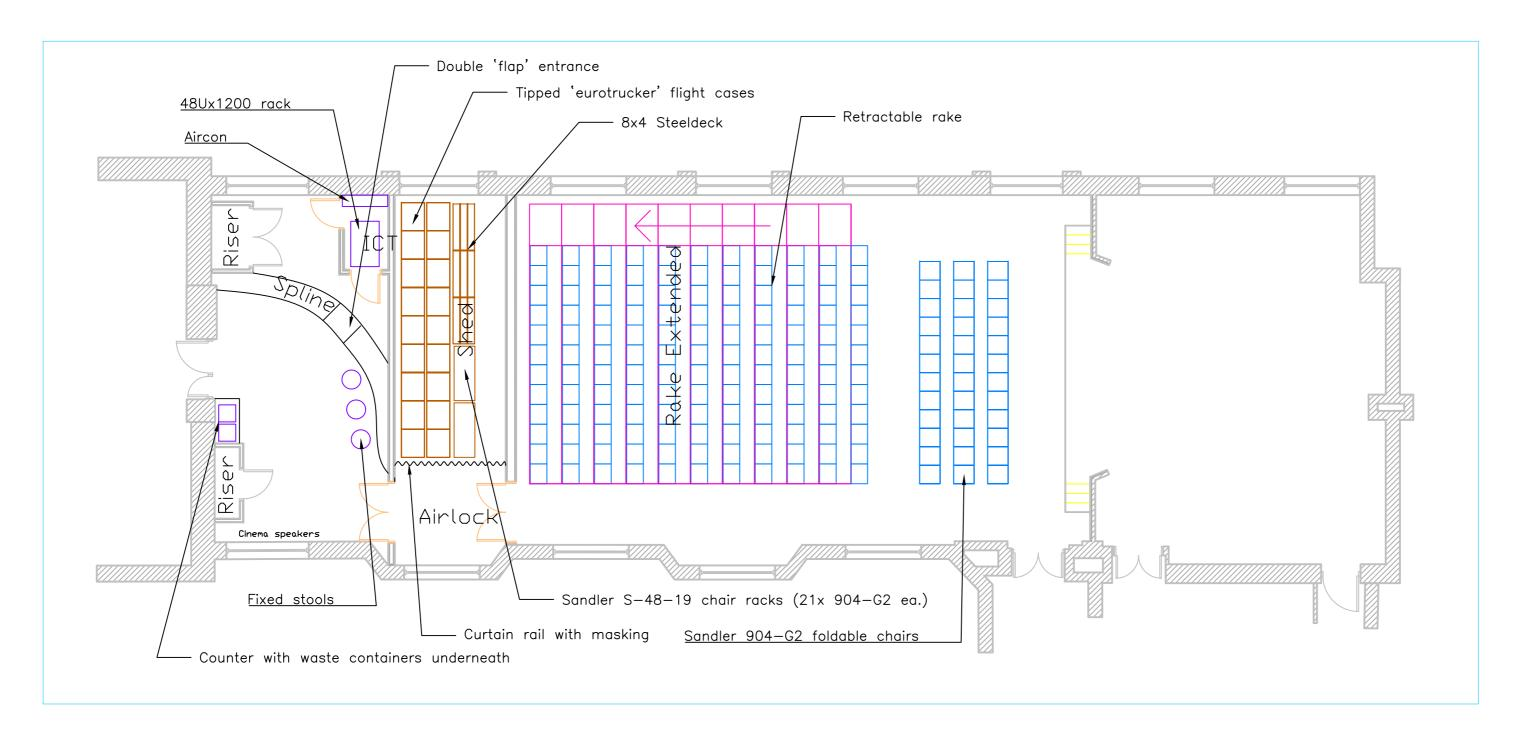
COPYRIGHT:

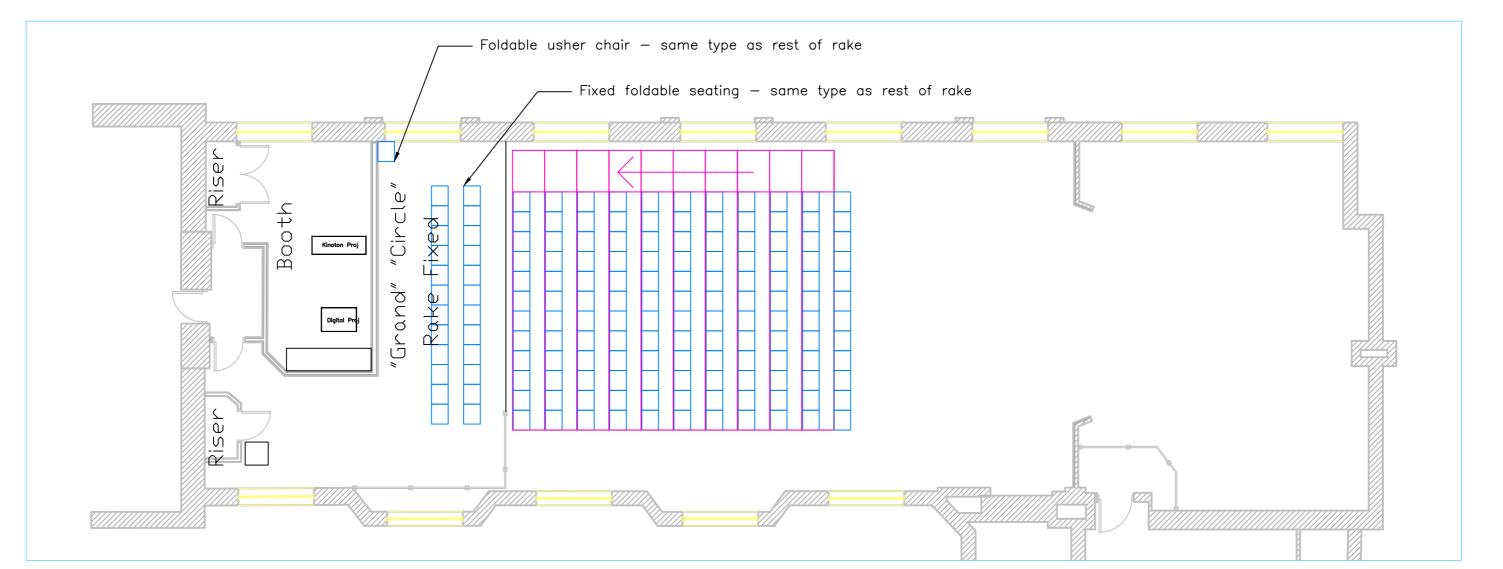
SHEET TITLE

COLOUR SCHEME

CHK'D BY: JS, SL

SHEET







UCH REDEV 202X IMPERIAL COLLEGE UNION

OWNER

ICU CHUG

MARK	DATE	DESCRIPTION
	·	
		-

PROJECT NO: UCH20AL

CAD DWG FILE: A1 UCH OVERMEW AND NAMING CONVENTION.DWG

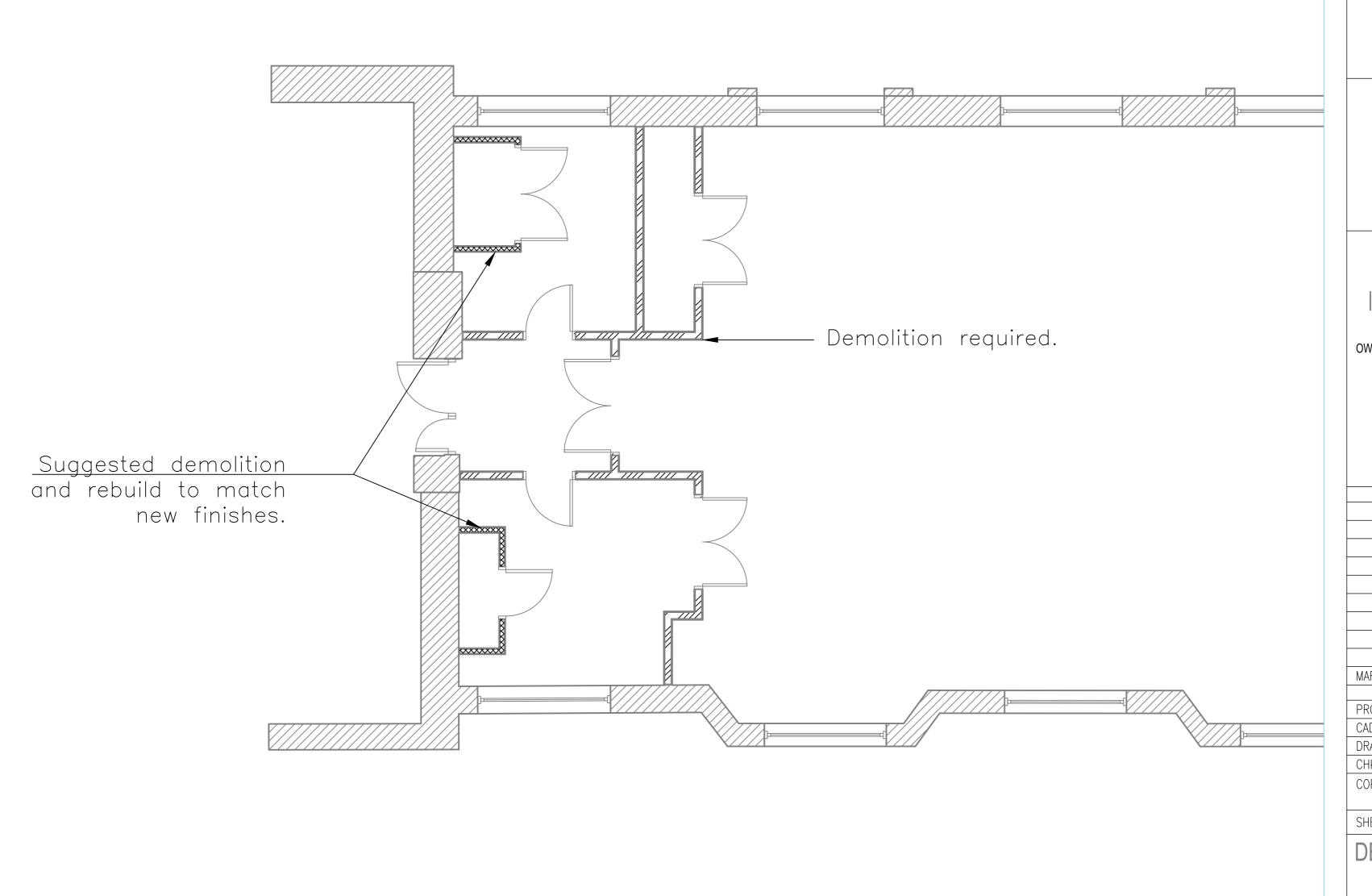
DRAWN BY: AL

CHK'D BY: JS, BS, RS, SL

COPYRIGHT:

SHEET TITLE

UCH OVERVIEW AND NAMING CONVENTION





OWNER

ICU CHUG

MARK	DATE	DESCRIPTION
	•	

PROJECT NO: UCH20AL

CAD DWG FILE: A2 DEMOLITIONS L2.DWG

DRAWN BY: AL

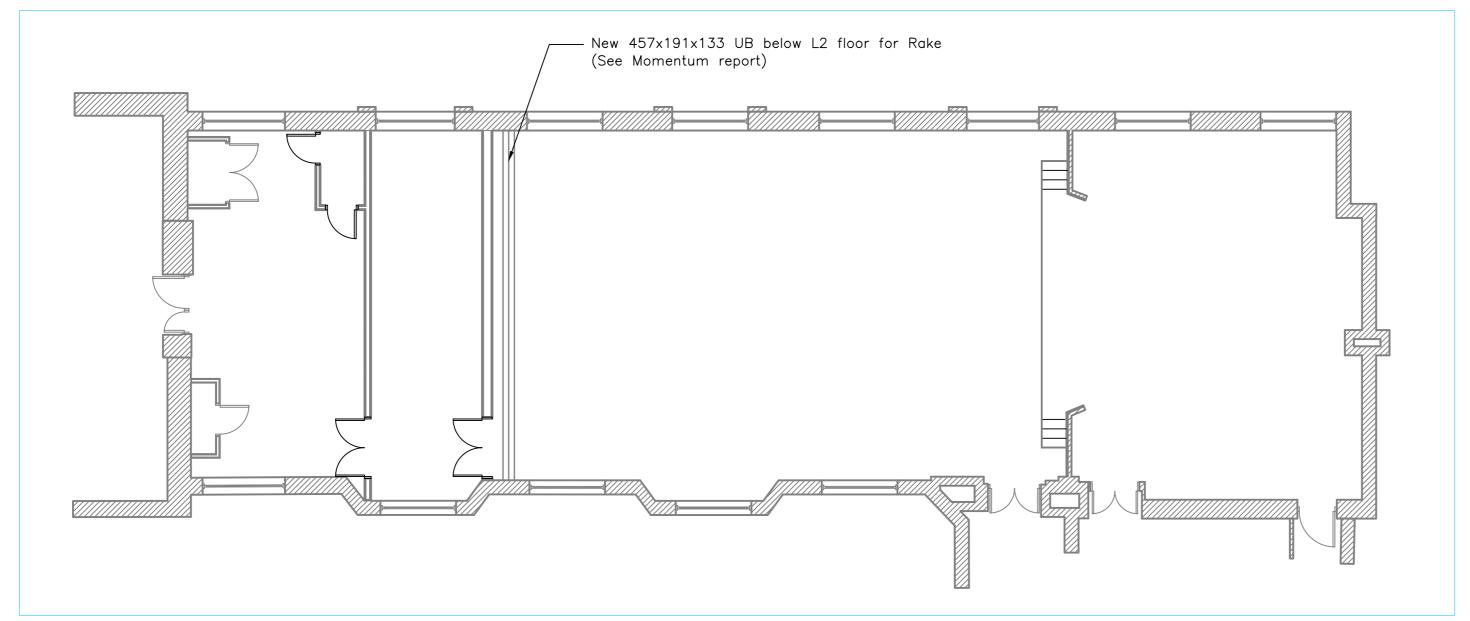
CHK'D BY: JS, SL

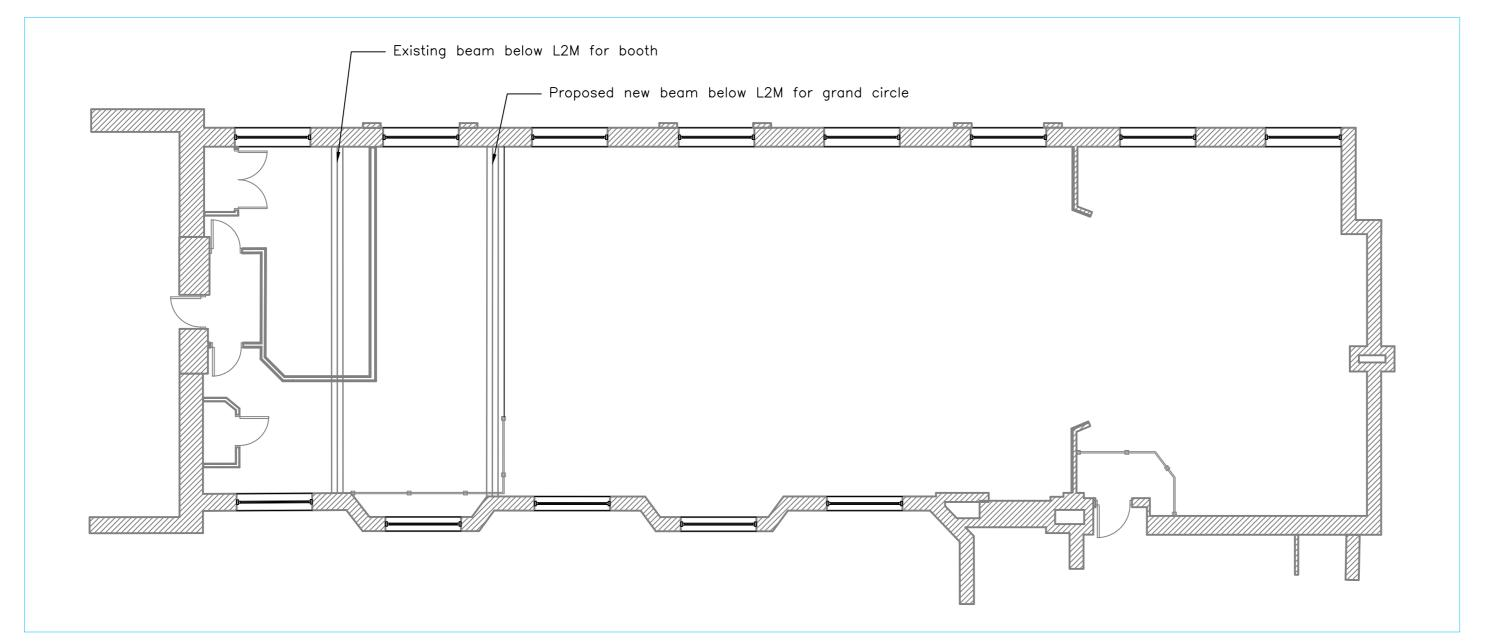
COPYRIGHT:

SHEET TITLE

DEMOLITIONS L2

A2







UCH REDEV 202X IMPERIAL COLLEGE UNION

OWNER

ICU CHUG

MARK	DATE	DESCRIPTION		
PROJEC	PROJECT NO: UCH20AL			

PROJECT NO: UCH20AL

CAD DWG FILE: A3 STEELWORK.DWG

DRAWN BY: AL

CHK'D BY: JS, BS, RS, SL

COPYRIGHT:

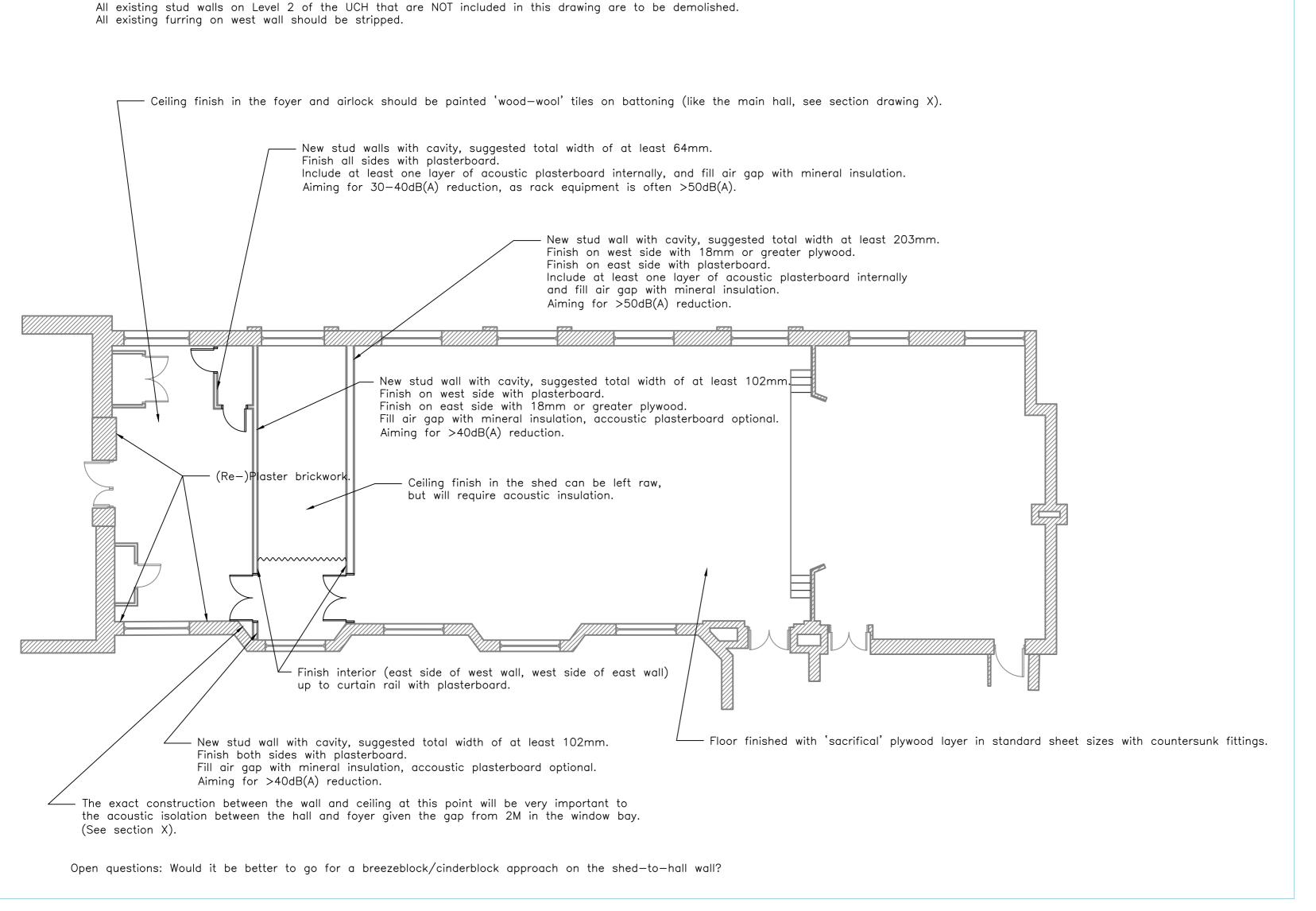
SHEET

SHEET TITLE

STEELWORK

A3

– OF





OWNER

ICU CHUG

DATE DESCRIPTION

PROJECT NO: UCH20AL

CAD DWG FILE: At NEW WALLS, CEILINGS AND FLOORS 12.DWG

DRAWN BY: AL

CHK'D BY: JS, SL

COPYRIGHT:

SHEET TITLE

SHEET

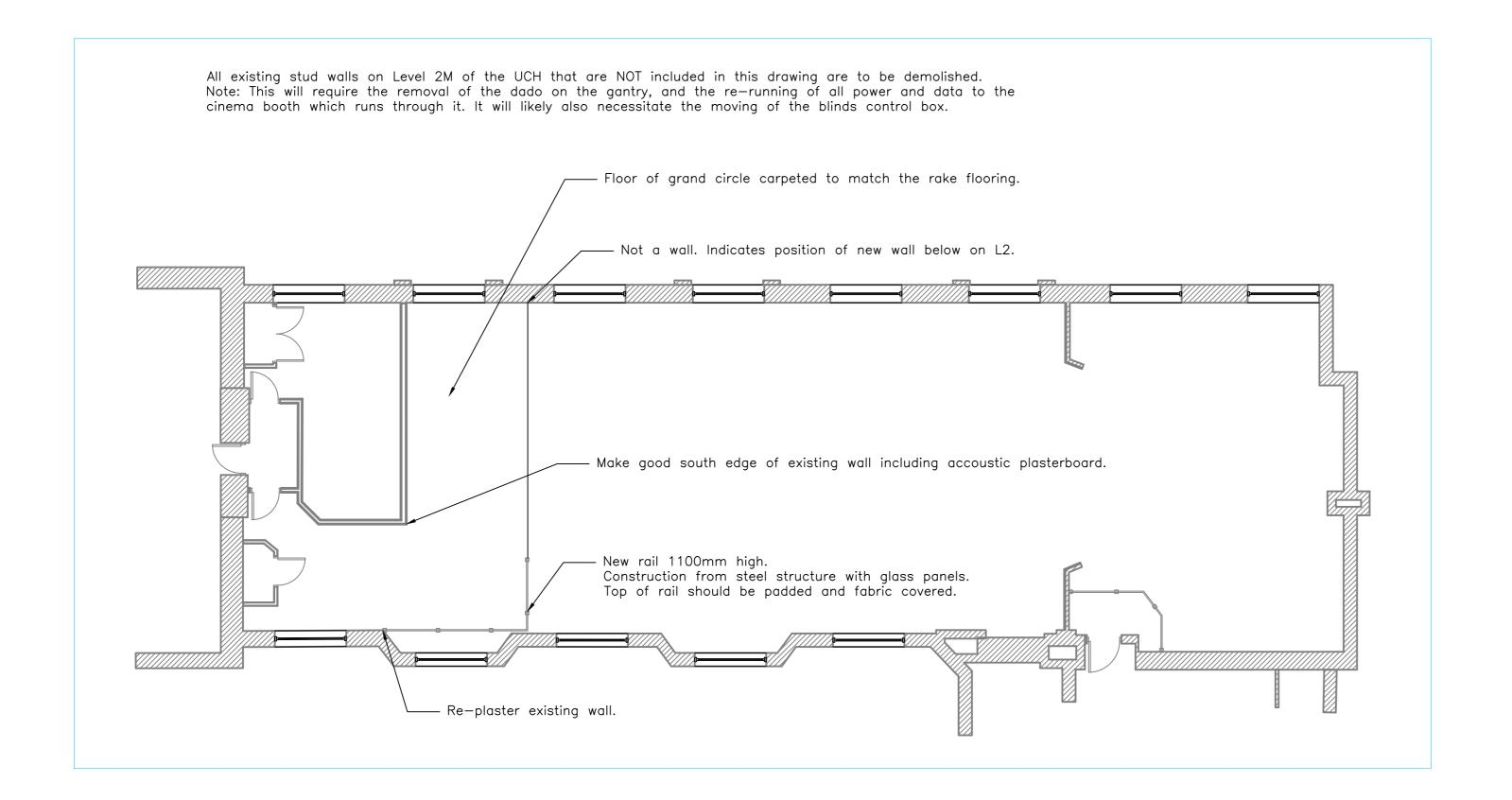
NEW WALLS, CEILINGS AND FLOORS L2

A4

OF

_

4





OWNER

ICU CHUG

MARK	DATE	DESCRIPTION	

PROJECT NO: UCH20AL

CAD DWG FILE: A5 NEW WALLS AND FLOORS L2M.DWG

DRAWN BY: AL
CHK'D BY: -

COPYRIGHT:

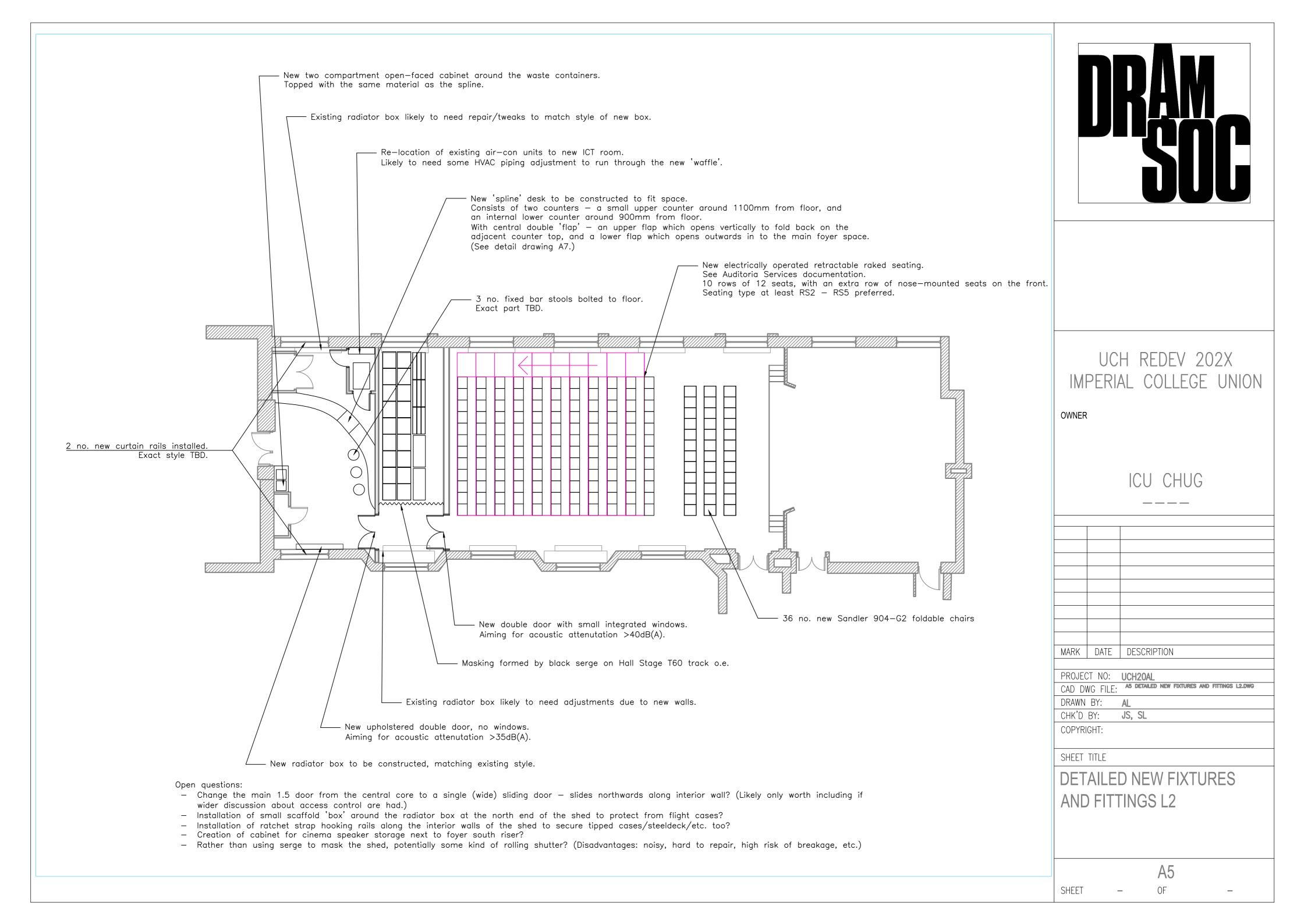
SHEET TITLE

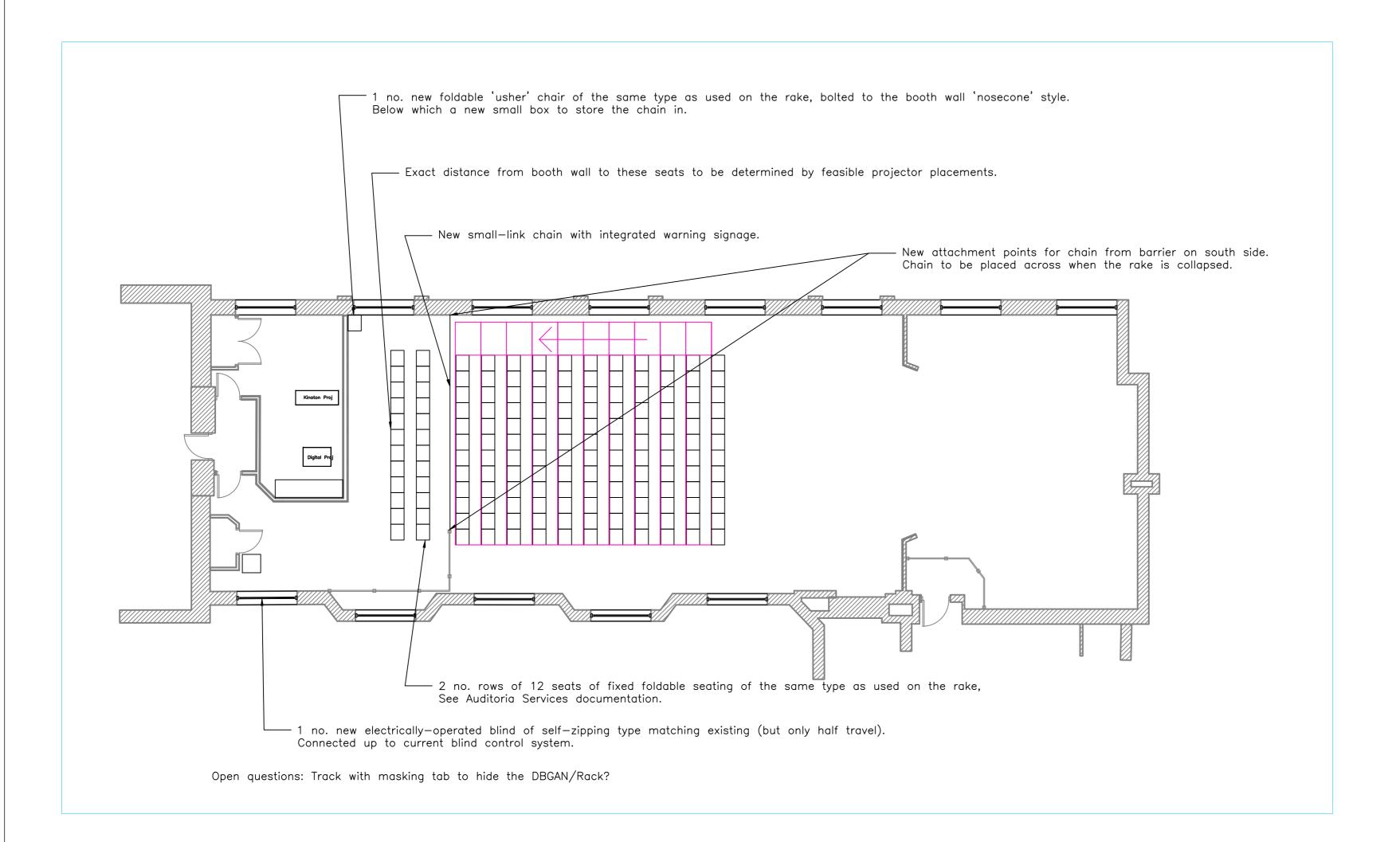
NEW WALLS AND FLOORS L2M

A5

OF

SHEET -







OWNER

ICU CHUG

MARK	DATE	DESCRIPTION
	•	•

PROJECT NO: UCH20AL

CAD DWG FILE: A6 DETAILED NEW FIXTURES AND FITTING L2M.DWG

DRAWN BY: AL
CHK'D BY: JS, SL

COPYRIGHT:


SHEET TITLE

SHEET

DETAILED NEW FIXTURES
AND FITTING L2M

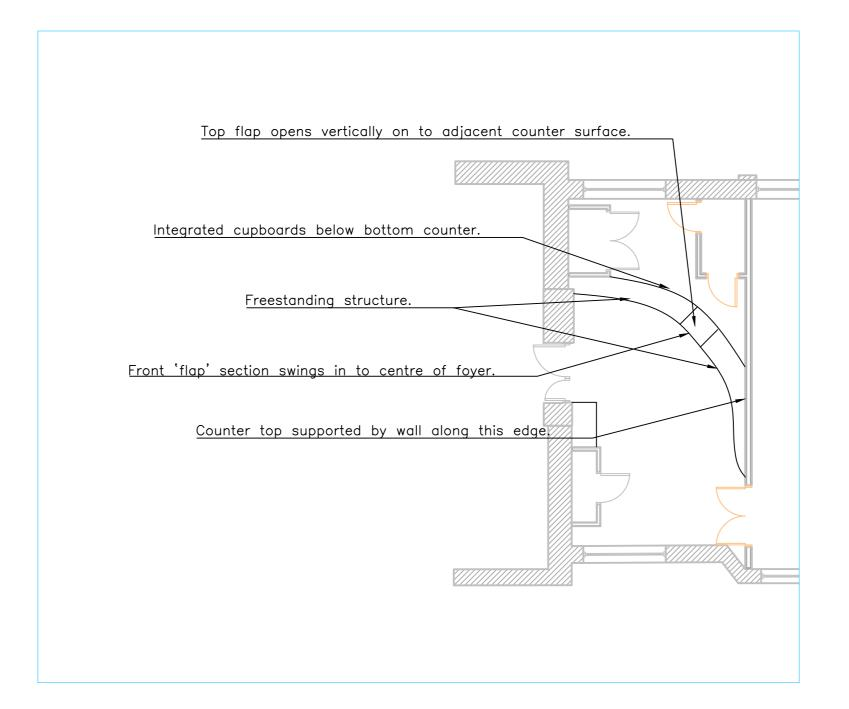
A6

- OF



Materials:

- Hardwood for top counter
- Hardwood/laminate for lower counterWood batton construction faced with MDF



Open questions:

- Exact height of the two counters?
- Depth of lower counter? dictates the space for any cupboards
- Number of cupboards?Construction method?



UCH REDEV 202X IMPERIAL COLLEGE UNION

OWNER

ICU CHUG

DATE DESCRIPTION

PROJECT NO: UCH20AL CAD DWG FILE: A7 DETAILED SPLINE CONCEPT.DWG

DRAWN BY: CHK'D BY: JS, SL

COPYRIGHT:

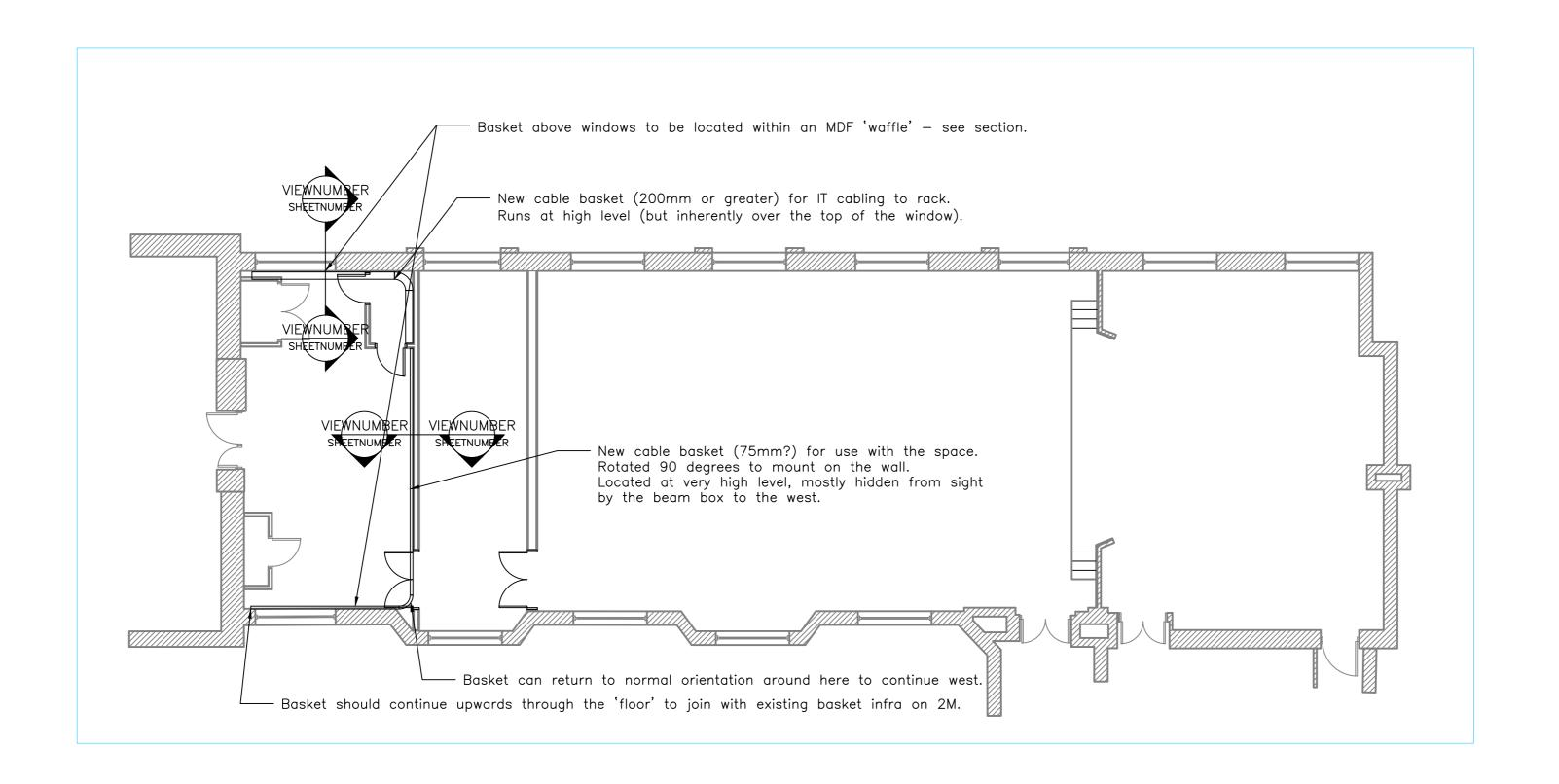
SHEET TITLE

SHEET

DETAILED SPLINE CONCEPT

A7

OF





OWNER

ICU CHUG

MARK	DATE	DESCRIPTION

PROJECT NO: UCH20AL

CAD DWG FILE: M1 NEW CABLE CONTAINMENT L2.DWG

DRAWN BY: AL

CHK'D BY: RS, JS, SL

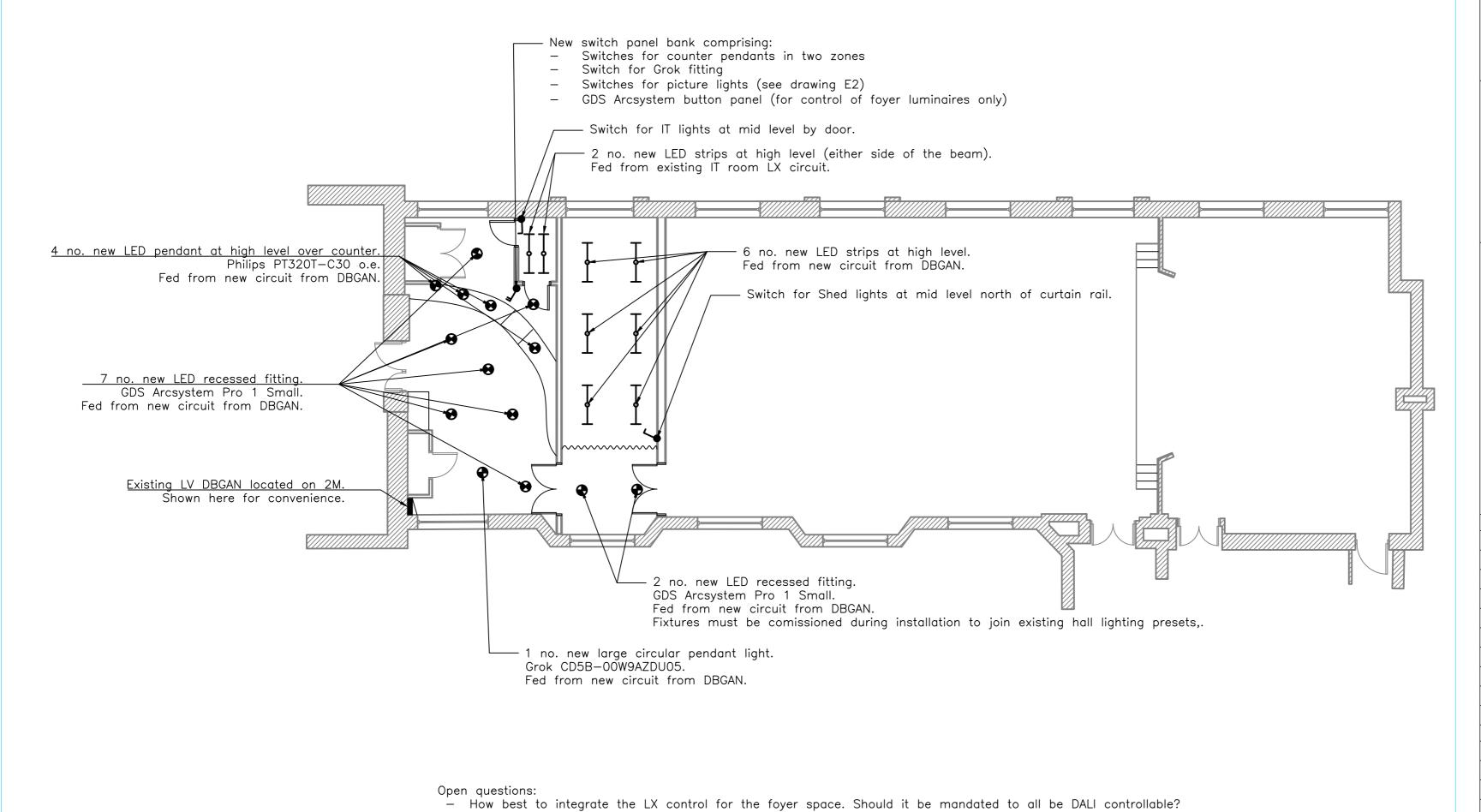
COPYRIGHT:

SHEET TITLE

NEW CABLE CONTAINMENT L2

M1

SHEET - OF



- Having attached airlock luminaires to follow the house, perhaps should include a 'blue' in the airlock?



UCH REDEV 202X IMPERIAL COLLEGE UNION

OWNER

ICU CHUG

MARK DATE DESCRIPTION

PROJECT NO: UCH20AL

CAD DWG FILE: E1 NEW LIGHTING (NON EMERGENCY) L2.DWG

DRAWN BY: AL

CHK'D BY: JS, BS, RS, SL

COPYRIGHT:

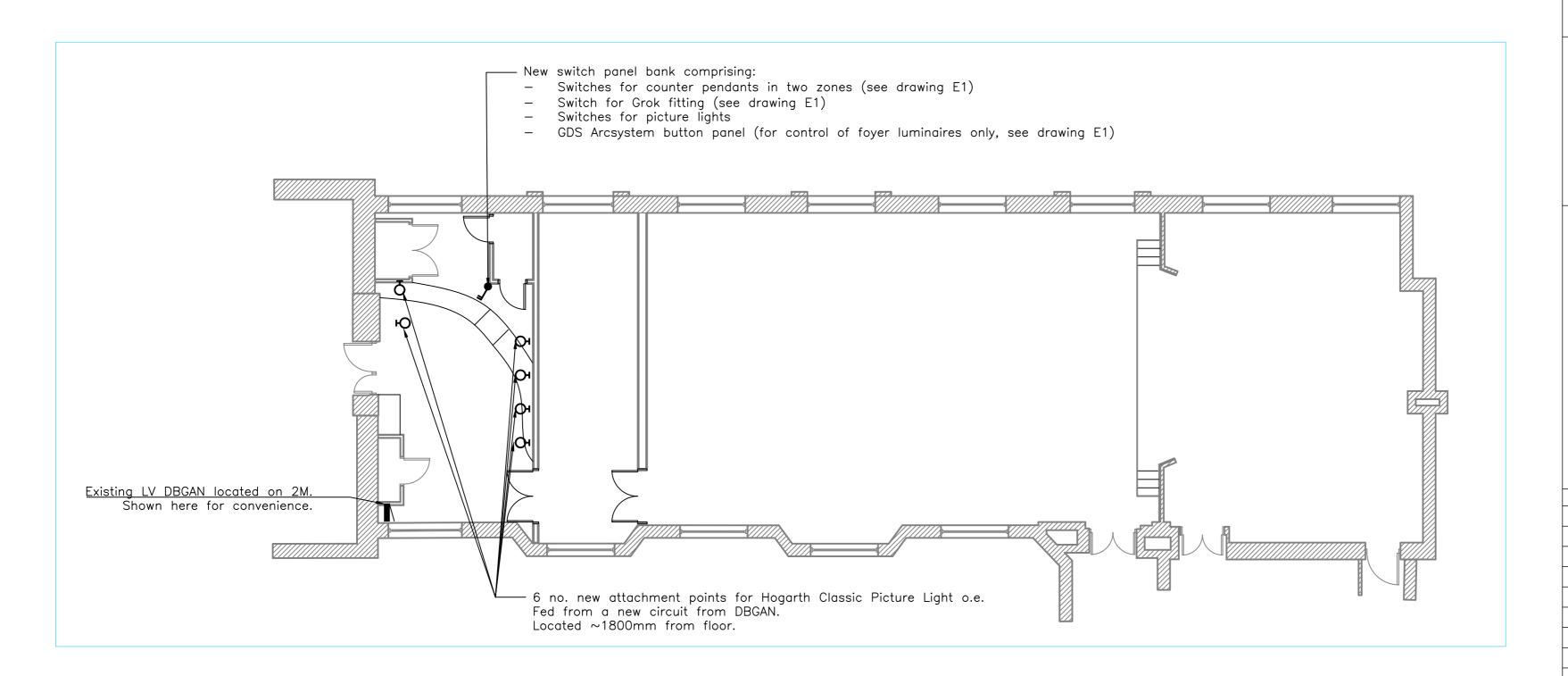
SHEET TITLE

SHEET

NEW LIGHTING (NON EMERGENCY) L2

E′

•





OWNER

ICU CHUG

MARK	DATE	DESCRIPTION

PROJECT NO: UCH20AL

CAD DWG FILE: E2 NEW LIGHTING (PICTURE) L2.DWG

DRAWN BY: AL

CHK'D BY: JS, BS, RS, SL

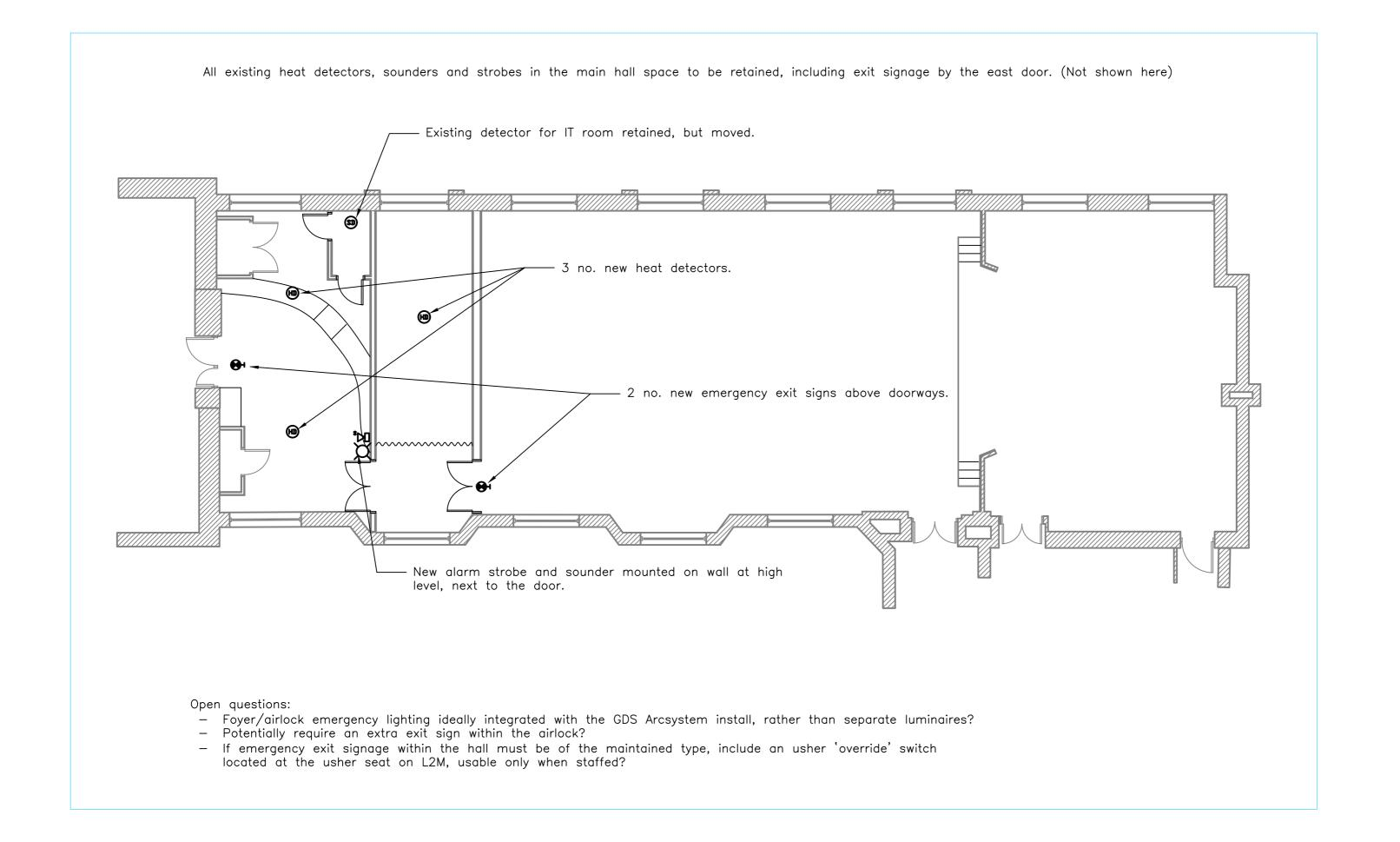
COPYRIGHT:

SHEET TITLE

NEW LIGHTING (PICTURE) L2

SHEET - OF

-





OWNER

ICU CHUG

DATE DESCRIPTION

PROJECT NO: UCH20AL

CAD DWG FILE: E3 NEW EMERGENCY LX AND FIRE L2.DWG

DRAWN BY: AL

CHK'D BY: JS, BS, RS, SL

COPYRIGHT:

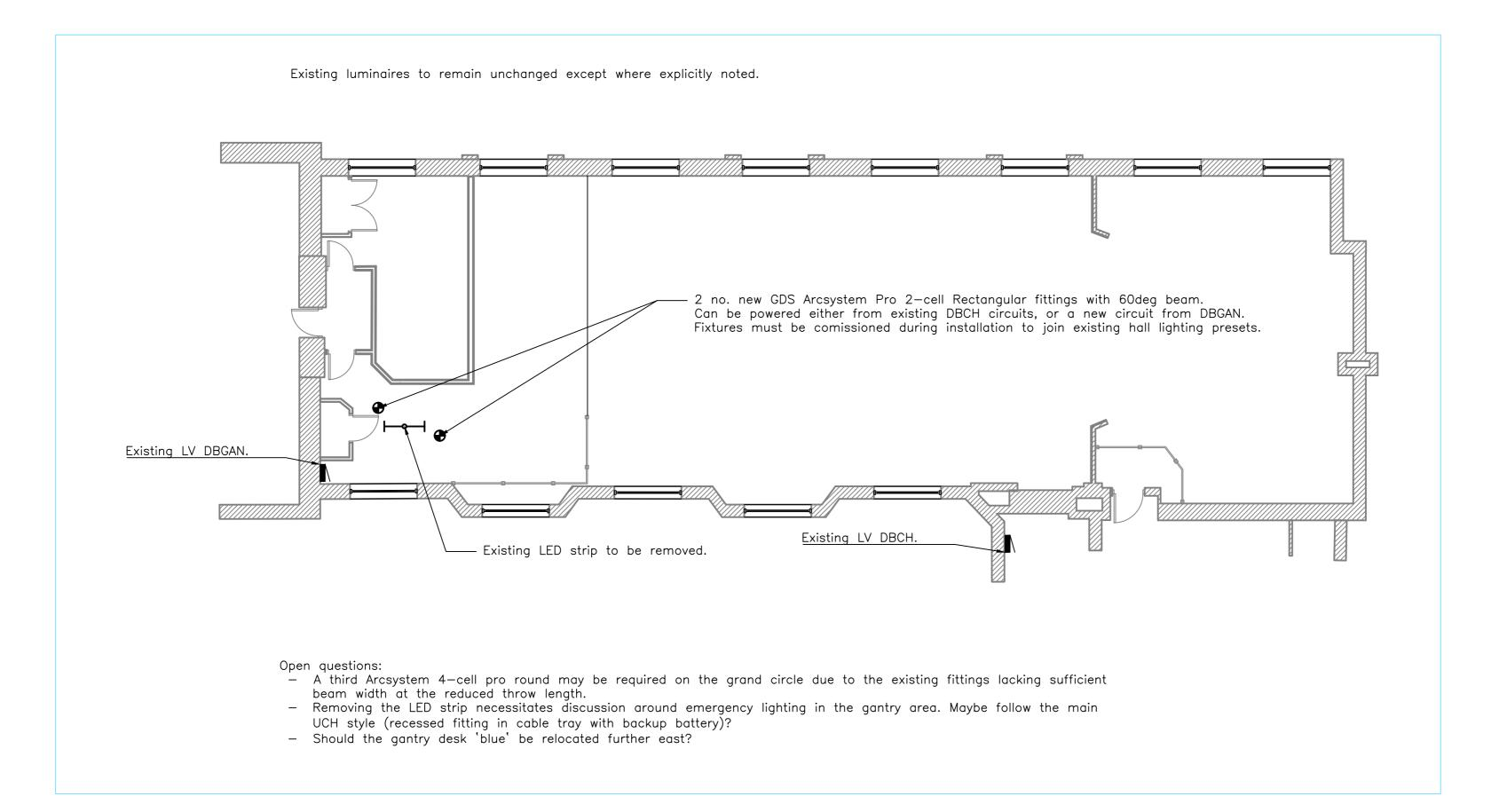
SHEET TITLE

SHEET

NEW EMERGENCY LX AND FIRE L2

E3

OF





OWNER

ICU CHUG

MARK DATE DESCRIPTION

PROJECT NO: UCH20AL

CAD DWG FILE: E4 NEW LIGHTING (NON EMERGENCY) L2M.DWG

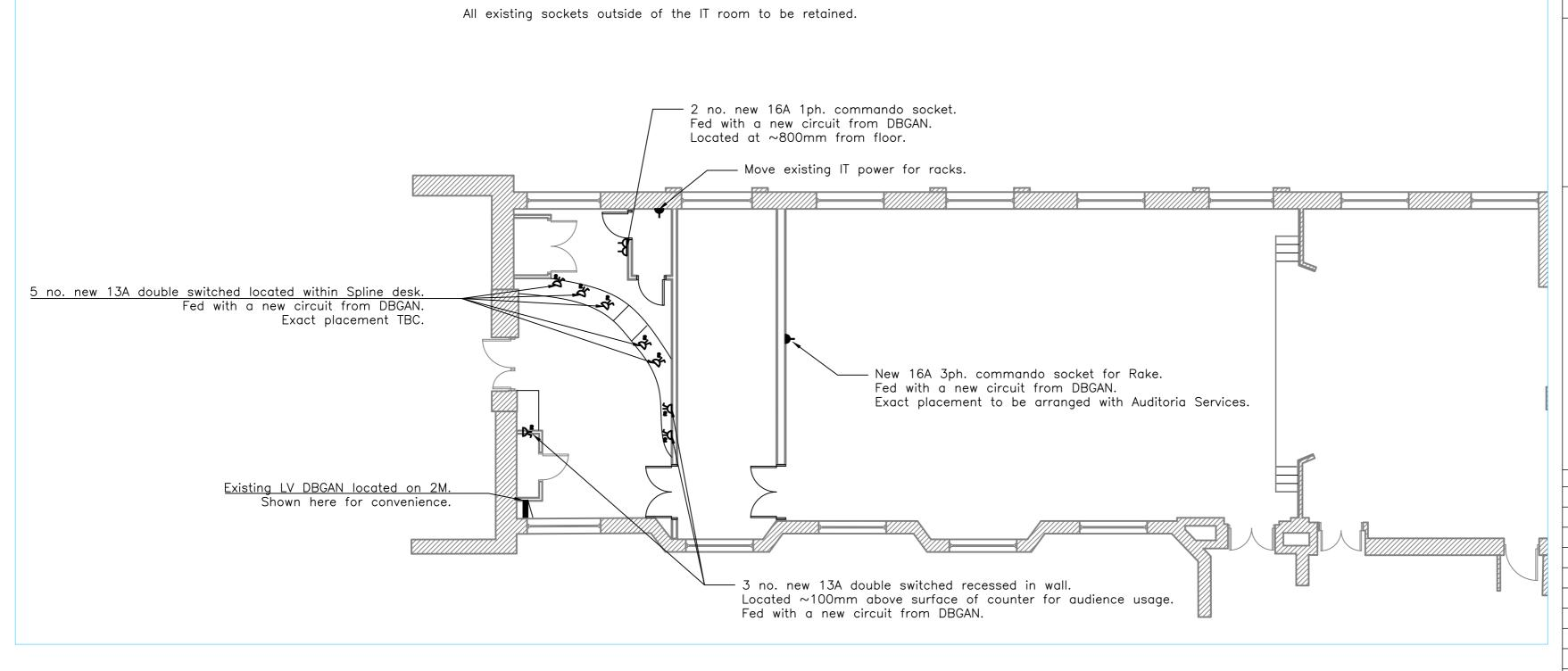
DRAWN BY: AL

CHK'D BY: JS, BS, RS, SL

COPYRIGHT:

SHEET TITLE

NEW LIGHTING (NON EMERGENCY) L2M





OWNER

ICU CHUG

MARK	DATE	DESCRIPTION

PROJECT NO: UCH20AL CAD DWG FILE: E5 NEW SOCKETS L2.DWG DRAWN BY: AL CHK'D BY: JS, SL

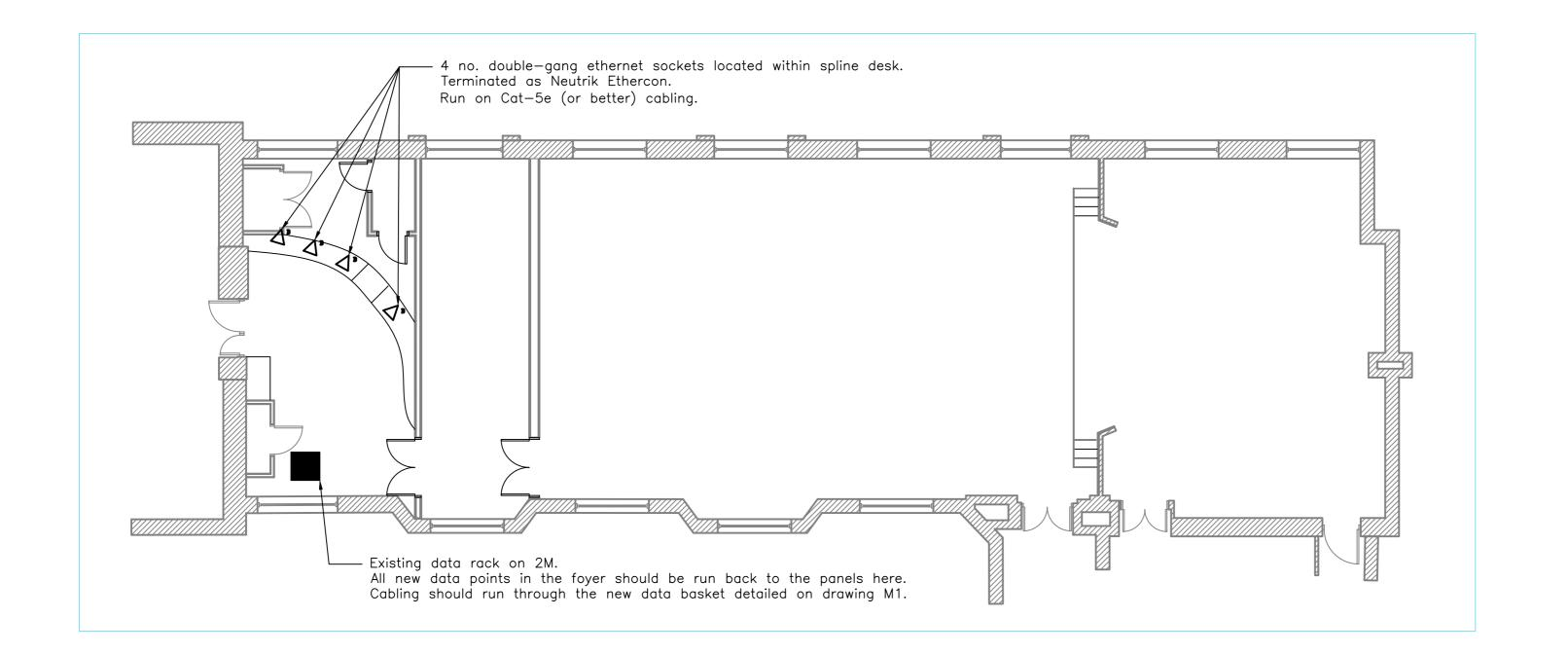
COPYRIGHT:

SHEET TITLE

NEW SOCKETS L2

E5 SHEET

OF





OWNER

ICU CHUG

MARK	DATE	DESCRIPTION

PROJECT NO: UCH20AL

CAD DWG FILE: E6 NEW DATA L2.DWG

DRAWN BY: AL

CHK'D BY: JS, BS, RS, SL

COPYRIGHT:

SHEET TITLE

NEW DATA L2

SHEET - OF